

Allianz Euro Bond - A - EUR

EUR bond fund with medium duration and expanded investment range

Investment Objective

The fund invests primarily in bonds with an investment-grade rating. Sustainability aspects are taken into account by the fund management. For more information on the investment strategy, the permissible asset classes and the sustainability approach, please refer to the sales prospectus. High-yield corporate bonds or emerging-market bonds, among others, may be added to the portfolio. Foreign currency positions are largely hedged against the fund currency. The investment objective of the fund is to attain an above-average return over the long term.



Fund Manager Monica Zani (since 10/01/2021)

Performance





Performance History (%) 1



Performance History (%) $^{\mathrm{1}}$

	YTD	1M	3M	6M	1Y ³	3Y 3	3Y p.a. ³	5Y ³	5Y p.a. ³	S. Inc. ³ S.	Inc. p.a. ³
Fund	0.39	0.71	3.34	2.96	4.90	-13.41	-4.69	-12.93	-2.73	49.01	1.95
Benchmark	1.24	0.44	2.84	2.68	5.65	-11.59	-4.02	-11.65	-2.45	75.51	2.76

Key Information

LU0165915215 / 263 264	
ALLEUBD LX / ALLIANZGI01	
BLOOMBERG Euro Aggregate Total Return (in EUR)	
Article 8	
Allianz Global Investors GmbH, Luxembourg	
Allianz Global Investors GmbH, France branch	
State Street Bank International GmbH - Luxembourg branch	
01/02/2004	
692.25 mn. EUR	
159.15 mn. EUR	
9/30/	
0.183 EUR	
annually	
AT, CH, DE, FR, GB, GR, HR, IE, IS, LU, NL, SE, SK	
404	

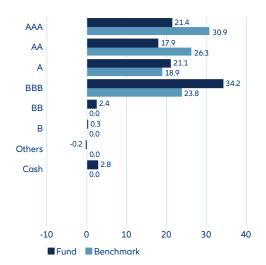
Risk/ Return Ratios

	3 Years	5 Years
Alpha (%)	-0.66	-0.28
Beta	0.90	0.91
Coefficient of correlation	0.98	0.98
Information ratio	-0.44	-0.22
Sharpe ratio ⁵	-1.04	-0.67
Treynor ratio	-7.49	-4.14
Tracking error (%)	1.51	1.28
Volatility (%) ⁶	6.52	5.61

Allianz Euro Bond - A - EUR 08/31/2024

Portfolio Structure ⁷

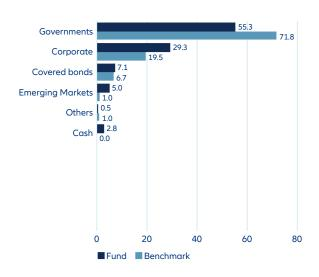
Rating Breakdown (%) (weighted by market value) 9



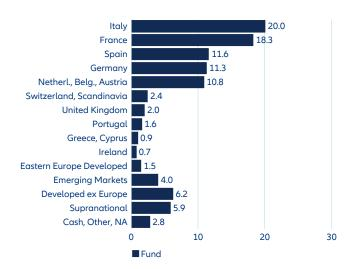
Top 10 Holdings (%) 8

Total	11.17
BUONI POLIENNALI DEL TES 31Y FIX 5.250% 01.11.2029	0.81
BUONI POLIENNALI DEL TES 5Y FIX 3.400% 01.04.2028	0.89
BELGIUM KINGDOM 86 FIX 1.250% 22.04.2033	0.91
REPUBLIC OF AUSTRIA FIX 0.000% 20.02.2030	0.94
FRANCE (GOVT OF) OAT FIX 4.500% 25.04.2041	0.98
BUNDESREPUB. DEUTSCHLAND FIX 0.000% 15.05.2035	1.01
BUNDESREPUB. DEUTSCHLAND FIX 0.250% 15.02.2027	1.04
BUNDESREPUB. DEUTSCHLAND FIX 2.600% 15.08.2034	1.19
ALLIANZ CASH FACILITY FD-13	1.68
BUONI POLIENNALI DEL TES 26Y FIX 3.350% 01.03.2035	1.72

Issuer/type of issue Breakdown (%) (weighted by market value)



Country/Location Breakdown (%) (weighted by market value)



Fee Structure

Front-end load (%) 10	currently 3.00 (max. 5.00)
All-in fee in % p.a. ¹⁰	currently 0.94 (max. 1.34)
TER (%) 11	0.99

Key Figures

Yield to worst (%) 12	3.98
Yield to Maturity (%) ¹³	3.99
Eff. Duration incl. derivatives and cash	7.10
Average rating	Α
Average nominal return (%)	2.12

Allianz Euro Bond - A - EUR 08/31/2024

Opportunities

- + Interest income on bonds, capital gains opportunities on declining interest rates
- + Particular stability of bonds with high credit quality
- Above-average yield potential of corporate, high-yield, and emergingmarket bonds
- + Hedging of most foreign-currency exposure
- Sustainability aspects are taken into account by the fund management.
 For more information on the sustainability approach, please refer to the sales prospectus
- + Broad diversification across numerous securities
- Possible extra returns through single security analysis and active management

Risks

- Interest rates vary, bonds suffer price declines on rising interest rates
- Limited yield potential of bonds with high credit quality
- Corporate, high-yield, and emerging-market bonds entail increased risk of volatility and losses
- Sustainability approach narrows the investment universe
- Limited currency influence possible
- Limited participation in the yield potential of single securities
- Success of single security analysis and active management not guaranteed

- 1) Calculated at the net asset value, excl. front-end load and redemption fees, distributions reinvested. Calculation according to method as defined by BVI, the German Fund Companies Association. Any front-end loads and redemption fees reduce the capital employed and the performance stated.
- 2) Benchmark history: until 30/06/2019 Bloomberg Barclays Capital Euro Aggregate Index in EUR
- 3) This data is based on rolling 12-month periods as at 08/31/2024. It is presented in addition to the calendar year performance.
- 4) This fund has been classified as an Article 8 under SFDR: EU Sustainable Finance Disclosure Regulation. Information accurate at time of publishing. Investors should take into account all the characteristics and/ or objectives of the fund as described in its prospectus and Key Investor Document (regulatory.allianzgi.com).
- 5) The Sharpe ratio states the relationship between the return generated by the fund and the investment risk. The fund's excess return versus the risk-free market rate is compared to volatility. Negative values are not meaningful.
- 6) Volatility measures the fluctuation range of the fund's performance over a specified period of time.
- 7) This is for guidance only and not indicative of future allocation.
- 8) Securities mentioned in this document are for illustrative purposes only and do not constitute a recommendation or solicitation to buy or sell any particular security. These securities will not necessarily be comprised in the portfolio by the time this document is disclosed or at any other subsequent date.
- 9) Breakdown based on best available rating for each security. Data published by index provider may differ due to different calculation methodologies.
- 10) If the acquisition of Fund units is subject to a sales charge, up to 100% of such sales charge may be collected by the distributor; the exact amount shall be mentioned by the distributor as part of the investment advisory process. This also applies to any payment by the Management Company of an ongoing distribution fee from the all-in fee to the distributor. The all-in fee includes the expenses previously called management, administration and distribution fees.
- 11) TER generally: Total cost (except transaction costs) charged to the fund during the last financial year. TER for funds-of-funds: The costs incurred by the fund itself (except transaction costs). Since the fund held other investment units ("target funds") in the reporting period, further costs, charges and fees may have been incurred at the level of the target fund.
- 12) Represents the lowest potential yield that an investor could theoretically receive on the bond up to maturity if bought at the current price (excluding the default case of the issuer). The yield to worst is determined by making worst-case scenario assumptions, calculating the returns that would be received if worst-case scenario provisions, including prepayment, call or sinking fund, are used by the issuer (excluding the default case). It is assumed that the bonds are held until maturity and interest income is reinvested on the same conditions. Calculation is before currency hedging. The yield to worst is a portfolio characteristic; in particular, it does not reflect the actual fund income. The expenses charged to the fund are not taken into account. As a result, the yield to worst is not suitable as an indicator of the future performance of a bond fund. Forecasts are not a reliable indicator of future results.
- 13) The yield to maturity of a bond indicates what capital growth p.a. is theoretically possible up to maturity, if bought at the current price. In addition to coupon income, any price gains/losses up to repayment of the bond are taken into account. The yield to maturity of a fund is the weighted average of the yield to maturity of all the bonds that are held. It is assumed that the bonds are held until maturity and interest income is reinvested on the same conditions. The yield to maturity is a portfolio characteristic; in particular, it does not reflect the actual fund income. The expenses charged to the fund are not taken into account. As a result, the yield to maturity is not suitable as an indicator of the future performance of a bond fund.

Disclaime

Investing involves risk. The value of an investment and the income from it may fall as well as rise and investors might not get back the full amount invested. Investing in fixed income instruments may expose investors to various risks, including but not limited to creditvorthiness, interest rate, liquidity and restricted flexibility risks. Changes to the economic environment and market conditions may affect these risks, resulting in an adverse effect to the value of the investment. During periods of rising nominal interest rates, the values of fixed income instruments (including positions with respect to short-term fixed income instruments) are generally expected to decline. Conversely, during periods of declining interest rates, the values of these instruments are generally expected to rise. Liquidity risk may possibly delay or prevent account withdrawals or redemptions. Allianz Euro Bond is a sub-fund of Allianz Global Investors Fund SICAV, an open-ended investment company with variable share capital organised under the laws of Luxembourg. The value of the units/shares which belong to the Unit/Share Classes of the Sub-Fund that are denominated in the base currency may be subject to an increased volatility. The volatility of other Unit/Share Classes may be different and possibly higher. Past performance does not predict future returns. If the currency in which the past performance is displayed differs from the currency of the country in which the investor resides, then the investor should be aware that due to the exchange rate fluctuations the performance shown may be higher or lower if converted into the investor's local currency. This is for information only and not to be construed as a solicitation or an invitation to make an offer, to conclude a contract, or to buy or sell any securities. The products or securities described herein may not be available for sale in all jurisdictions or to certain categories of investors. This is for distribution only as permitted by applicable low and in particular not avai